
DESIGN WITH STONE arch® PRODUCT VIEWBOOK






INSPIRED DESIGN FOR INSPIRED LIVING.

It's not about conforming to living the way it's always been done before. Challenge the status quo. Listen to your heart. Do something new. Act with purpose.

That's what we've always done, and that's why we hope to inspire you.



2 STONEarch STONE arch Least in Author 1998



INTRODUCTION

- STONEarch Difference
- About Us
- 9 Our Customers
- Sustainable Outdoor Spaces 16
- 18 Stone Colours
- 20 Finishes & Sizes
- Approach to Innovation

SANDSTONES

- 28 Dove
- 30 Flint
- 32 Saga
- 34
- Slate Gray 36 Brown

LIMESTONES

- 40 Black
- 42 Indus Gray
- 46 Silver Valley
- Silver Antique
- Moderno Beige

GRANITES

- 56 Alicante Black
- 58 Gray
- 60 Onyx Black
- 64 White Star
- Carbon

TRAVERTINES

- 70 Gray Mix
- 72 Ivory Mix

ACCENTS

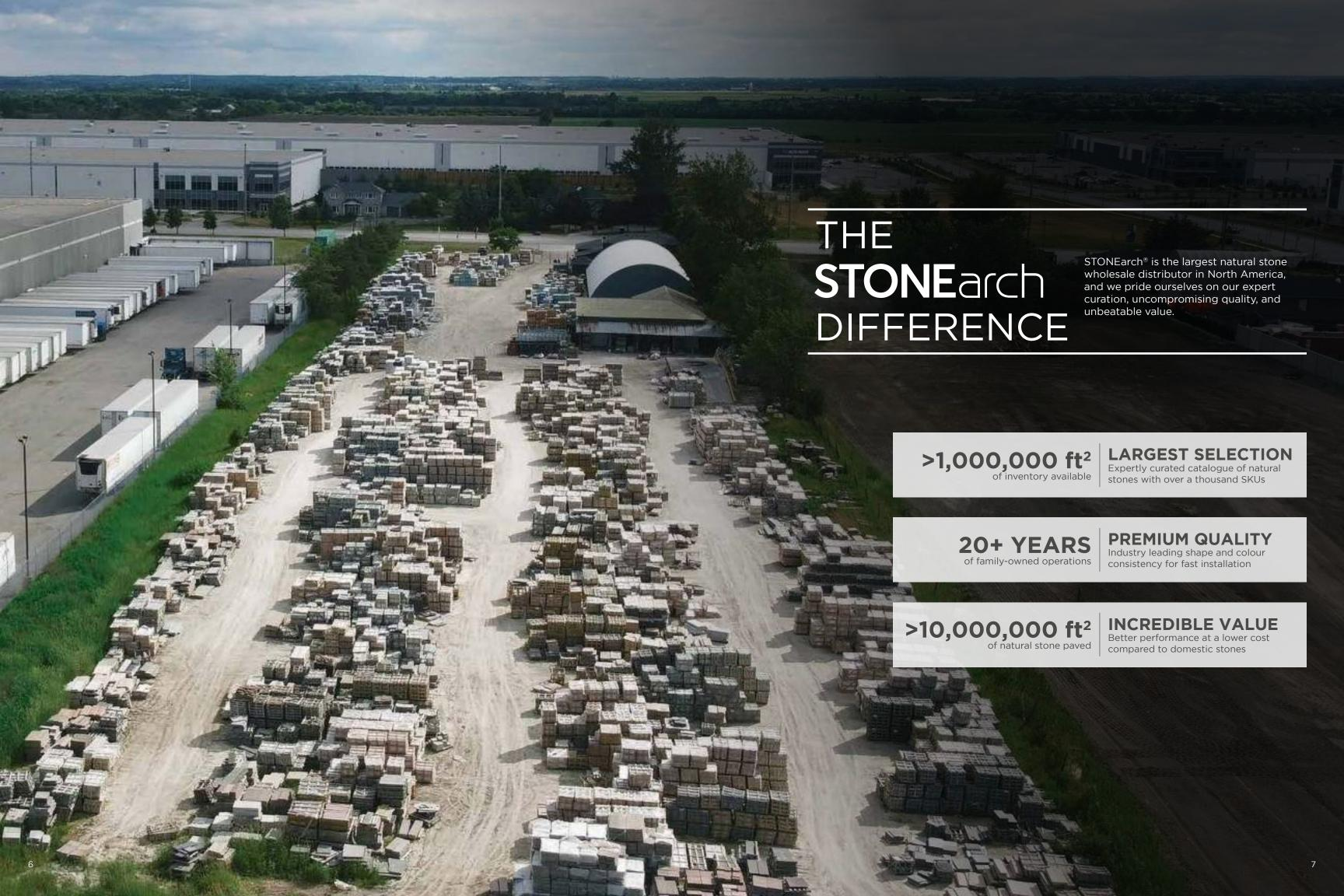
- Artificial Grass
- 78 Pebbles: Black & White
- 80 Stone Grid Gabions
- 82 Permeable Cobbles **Custom Products**

■ ADDITIONAL INFORMATION

- Size Chart
- 89 **Product Collection**
- STONEarch Inspiration Centre



STONEarch Black and Gray Mix Products





ABOUT US

STONEarch® has been the leader in the North American construction industry. Over time, we have become the benchmark for product quality and innovation, building a reputation for consistently delivering quality stone products with personalized customer service. This reputation has allowed STONEarch® to earn its name as the most trusted vendor of landscaping stone.

11111

We are the largest wholesale distributor of natural stone products in North America. Our product range includes landscaping stone, architectural cut stone, building stone, masonry stone, and custom stone products. STONEarch® consistently delivers high quality products for commercial, residential, and municipal projects.

OUR CUSTOMERS

STONE arch DEALER

Our dealers enjoy the benefits of quality products, bulk pricing, exclusive promotions, year-round availability, business leads, and marketing materials.

STONEarch ENTERPRISE

Our enterprise clients appreciate our expertise on custom products, commercial-grade product options, and economical pricing.

STONEarch CONTRACTOR

Our contractor clients frequently compliment our variety of products, sizes, colours and value packs – providing them a one-stop shop with prompt service and information.

STONEarch ARCHITECT

Architects and landscape designers love our innovative product range, readiness to provide custom products, and collaborative approach to product selection.

STONEarch HOME OWNER*

Only by reference through industry professionals such as landscape architects & designers, our world-class showroom is used by homeowners to select high-quality natural stone products.

INVITING POOLSCAPES with STONEarch Indus Gray


Picture Courtesy: Betz Pools















WARM OUTDOOR LIVING with STONEarch Dove & STONEarch Onyx Black


Picture Courtesy: Precision Landscaping

STONEarch 13





STEPPING INTO STYLE with STONEarch Indus Gray, Onyx Black, Black and Silver Valley









SUSTAINABLE OUTDOOR SPACES WITH **STONE**arch

In the realm of sustainability, durability emerges as a vital aspect, representing a dedication to long-term influence rather than momentary eco-awareness. Integrating natural stone into our surroundings embodies this ethos impeccably. With its inherent strength and lasting qualities, natural stone epitomizes sustainability, promising a legacy that endures through time. Opting for natural stone isn't merely about enhancing aesthetics; it's a conscious decision towards environmental responsibility, ensuring our actions today resonate for generations to come.

NATURAL MATERIAL

As the name implies, these stones are Mother Nature's natural products. Producing these green materials do not require chemicals or other resources. Their supply is abundant, varying from colours and textures to shapes, veining, and other characteristics which makes them perfect for a wide array of purposes.

LOW MAINTENANCE

One of the best features of natural stone is how they don't show dirt and signs of wear and tear compared to concrete, wood, and other materials. They don't scratch or stain easily, and they're simple to clean as well.

DURABLE

One of the most vital factors you need to consider when deciding on sustainable materials for your home is durability. This is to prevent resources from being used in creating new materials frequently. The life cycle of stones can range from 50 to 100 years. You can use them in your patio, pathway, or foyer, and they will be able to handle high traffic with ease.

RECYCLABLE

You can fully recycle stones. They also have the potential of serving various purposes and uses throughout their lifetime. You have an option to reuse and recycle them. This is a sustainable approach to make sure that the material will be able to live their useful life cycle to their full potential.

ENERGY EFFICIENT

Landscaping with natural stones reduces the need for frequent watering and maintenance, conserving energy typically required for irrigation and upkeep. Additionally, their thermal mass properties can help moderate temperature fluctuations, reducing the demand for energy-intensive heating and cooling systems in outdoor spaces.

STONE COLOURS

SANDSTONE Flint Saga Slate Gray Brown LIMESTONE Black Indus Gray Silver Valley Silver Antique Moderno Beige GRANITE Alicante Black Gray Onyx Black White Star Carbon



TRAVERTINE

ACCENTS













Call for more colours and custom orders

Stone Grid by STONEarch

WHICH TEXTURE DO YOU PREFER?

A distinct characteristic of natural stone is the vast number of finishes that can be produced. To name a few, this includes natural cleft, flamed, and sandblasted. Most of our products can be custom finished with a variety of options but will come in a standard finish that has been hand-selected by our expert team at STONEarch®









AVAILABLE TEXTURES

Natural Cleft Flamed Antique Wash

Honed

Flamed & Brushed

Flamed & Waterjet

Sandblasted Bush Hammer







A curated collection of popular sizes shown here





















WHICH SCALE **SUITS YOUR SPACE?**





A complete range of Pavers, Copings, Steps, BBQ Slabs, and Pier Caps



THE INNOVATION **NEVER STOPS**

NATURAL STONE. NATURALLY IMPRESSIVE.

For over two decades, it's been our mission to be industry leaders when it comes to natural stone. We're proud to say that we have been first-to-market to launch some of the most popular natural stones available today including STONEarch® Dove, STONEarch® Silver Valley, and STONEarch® Indus Gray (just to name a few). And with this level of focus and persistence, you can be confident when working with a STONEarch® natural stone product.



Durability



Resistant



Low Water

Absorption







Colour

Ethically Sourced

Please ask for information about specific natural stones

GET STARTED

Inspire yourself to take action and design with STONEarch® for your pool deck, patio or walkway

VISIT OUR WEBSITE

Browse the full collection and identify products you need - pavers, copings, steps, BBQ slabs, pier caps and more!



Princess Margaret Lottery Home



3 VIEW THE COLLECTION

Contact our team to find out more about where you can find a nearby dealer to view our products

FINALIZE YOUR PRODUCT

Select the right product for your project application


CONFIRM YOUR ORDER

Call or visit an Authorized Dealer of STONEarch® to place your order





SCAN THE QR CODE

or visit www.stonearch.ca











STONEarch® Dove complements your backyard getaway with pool copings available in a variety of edge profiles. Mesmerize your family and friends by creating a paradise in your backyard.



STONEarch COLLECTION



Square Cut (1", 1.25") 12x24, 18x24, 24x24, 18x36, 24x36 Square Cut (1", 1.25") Combo: 12x12, 12x18, 12x24, 18x24, 24x24 Combo-L: 12x24, 18x24, 24x24, 24x36 Pier Caps



Rock-Faced (2") 24x24 Rock-Faced (3") 24x24, 28x28



Edge Coping (1.25") 12x48 Rock-Faced (2") 12x48, 12x60, 12x72, 16x48, 16x60, 16x72



Straight-Cut (2") 12x48



Rock-Faced (1.25/2") 12x48



Rock-Faced (2") 14x48, 14x72 Straight-Cut (2") 14x48




Rock-Faced (6") 16x36, 16x48, 16x60, 16x72, 16x96 Rock-Faced (7") 14x36, 14x48, 14x60, 14x72, 14x96 16x36, 16x48, 16x60, 16x72, 16x96



Rock-Faced (2") 24x48, 24x72, 36x72



Rock-Faced (6") 6x48 Rock-Faced (7") 6x48





A warm natural sandstone with a blend of beige, brown, and gray tones. STONEarch® Flint is a perfect choice for more traditional and rustic applications.



STONEarch COLLECTION



Square Cut (1", 1.25") 12x24, 18x24, 24x24, 24x36 Square Cut (1", 1.25") Combo: 12x12, 12x18, 12x24, 18x24, 24x24 Combo-L: 12x24, 18x24, 24x24, 24x36 Pier Caps

Rock-Faced (2") 24x24 Rock-Faced (3") 24x24, 28x28 Rock-Faced Copings

Rock-Faced (2") 12x48, 12x72, 16x48, 16x72



Rock-Faced (2") 14x48



Rock-Faced (6") 16x36, 16x48, 16x60, 16x72, 16x96 Rock-Faced (7") 14x48, 14x60, 14x72, 14x96

Steps



Rock-Faced (2") 24x72




Rock-Faced (6") 6x48 Rock-Faced (7") 6x48

30 STONEarch SILEAGUE IN MAILLA STONE LEAGUE IN MAILLA STONE





STONEarch® Saga has natural striping that creates intriguing designs. Due to the range of colour shades of this stone – it is a very popular choice when you want your hardscape to be bold, colorful and creative.



STONEarch COLLECTION



Square Cut (1", 1.25") 12x24, 18x24, 18x36, 24x24, 24x36 Square Cut (1", 1.25") Combo: 12x12, 12x18, 12x24, 18x24, 24x24 Combo-L: 12x24, 18x24, 24x24, 24x36

Rock-Faced (3") 24x24



Copings



Rock-Faced (2") 12x48, 12x72, 16x48, 16x72



Bullnose (2") 12x36, 12x48



Rock-Faced (2") 14x48, 14x72




Rock-Faced (6") 16x48, 16x60, 16x72



Rock-Faced (6") 6x48

32 STONEarch STONE arch 33



STONEarch® Slate Gray is a timeless blend of gray tones with some hints of brown to add warmth to your landscape project. This product can be utilized for a variety of modern, contemporary and traditional landscape designs.



STONEarch COLLECTION



Square Cut (1", 1.25")
12x12, 12x24, 18x24, 24x24, 18x36, 24x36
Square Cut (1", 1.25")
Combo: 12x12, 12x18, 12x24, 18x24, 24x24
Combo-L: 12x24, 18x24, 24x24, 24x36

Rock-Faced (3") 24x24, 28x28

Rock-Faced (2") 24x24

Rock-Faced Copings

Edge Coping (1.25") 12x48 Rock-Faced (2") 12x48, 12x60, 12x72, 16x48, 16x60, 16x72, 18x72



Straight-Cut (2") 12x48



Rock-Faced (1.25/2") 12x48



Rock-Faced (2") 14x48, 14x72 Straight-Cut (2") 14x48




Rock-Faced (6") 16x36, 16x48, 16x60, 16x72, 16x96 Rock-Faced (7")
14x36, 14x48, 14x60, 14x72, 14x96
16x36, 16x48, 16x60, 16x72, 16x96



Rock-Faced (2") 24x48, 24x72, 36x72




Rock-Faced (6") 6x48 Rock-Faced (7") 6x48





STONEarch® Brown offers natural colour variation from brown to lavender, ensuring a unique look for each project. Its shades complement armor rocks, plantations, and building bricks, creating stunning landscape effects.



STONEarch COLLECTION



Rock-Faced (3") 24x24

Rock-Faced (2") 12x48, 12x60, 12x72, 16x48, 16x60, 16x72

Copings



Rock-Faced (2") 14x48




Rock-Faced (6") 16x36, 16x48, 16x60, 16x72




Rock-Faced (2") 24x72 Rock-Faced (3") 24x60


36 STONEarch STONE arch 37







Bold and majestic. STONEarch® Black gives character to your patio, front entrance, or backyard. With a wide range of options available in our collection, you'll be sure to find what you need to create your oasis.



STONEarch COLLECTION



Square Cut (1", 1.25")
12x12, 12x24, 18x24, 24x24, 18x36, 24x36
Square Cut (1", 1.25")
Combo: 12x12, 12x18, 12x24, 18x24, 24x24
Combo-L: 12x24, 18x24, 24x24, 24x36

Pier Caps



Rock-Faced (3") 24x24, 28x28



Edge Coping (1.25") 12x48 Rock-Faced (2") 12x48, 12x60, 12x72, 16x48, 16x72, 18x72



Straight-Cut (2") 12x48, 16x48



Rock-Faced (1.25/2") 12x48



Bullnose (2") 12x48, 12x72



Rock-Faced (2") 14x48, 14x72 Straight-Cut (2") 14x48



Rock-Faced (6") 16x36, 16x48, 16x60, 16x72, 16x96



Rock-Faced (2") 24x48, 24x72, 36x72



Rock-Faced (6") 6x48

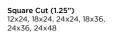














Straight-Cut (2") 24×24



Straight-Cut (2") 12x48, 12x72, 16x48, 16x72, 18x48

Straight-Cut

Copings Four sides finished



Bullnose (2") 12x48, 12x72



Straight-Cut (2") 14x48, 14x72



Straight-Cut (6") 16x48, 16x60, 16x72




42 STONEarch STONEarch 43





STONEarch® Silver Valley is true to its name, with valleys in hues of blueish gray, topped by peaks of white and light gray. This beautiful and unique stone is flamed for a slip-resistant surface, and the lighter tips will catch the sun to brighten up your favorite outdoor space.



STONEarch COLLECTION



Square Cut (1", 1.25") 12x12, 12x24, 18x24, 24x24, 18x36, 24x36, 24x48

Square Cut (1.25") Combo: 12x12, 12x18, 12x24, 18x24, 24x24 Combo-L: 12x24, 18x24, 24x24, 24x36

Rock-Faced (2") 24x24



Rock-Faced (3") 21x21, 24x24, 28x28

Edge Coping (1.25") 12x48 Rock-Faced (2")
12x48, 12x60, 12x72, 16x48, 16x60, 16x72

Rock-Faced

Copings



Straight-Cut (2") 12x48



Rock-Faced (1.25/2") 12x48



Bullnose (2") 12x48, 12x72



Rock-Faced (2") 14x48, 14x72 Straight-Cut (2") 14x48, 14x72



Rock-Faced (6") 16x36, 16x48, 16x60, 16x72, 16x96 Rock-Faced (7")
14x36, 14x48, 14x60, 14x72, 14x96
16x36, 16x48, 16x60, 16x72, 16x96



Rock-Faced (2") 24x48, 24x72, 36x72, 36x96, 48x72, 48x96





Rock-Faced (6") 6x48 Rock-Faced (7") 6x48

46 STONEarch STONE arch 47







STONEarch® Silver Antique is a limestone with shades of medium to dark tones of dark grey and black. The unique shade of this stone is achieved by performing an 'antique' wash treatment to the surface.



STONEarch COLLECTION





Square Cut (1.25") 12x12, 12x24, 18x24, 24x24, 18x36, 24x36, 24x48

Square Cut (1.25") Combo: 12x12, 12x18, 12x24, 18x24, 24x24 Combo-L: 12x24, 18x24, 24x24, 24x36

Pier Caps

Rock-Faced (2") 24x24 Rock-Faced (3") 21x21, 24x24, 28x28





Edge Coping (1.25") 12x48 Rock-Faced (2") 12x48, 12x60, 12x72, 16x48, 16x60, 16x72



Straight-Cut (2") 12x48



Rock-Faced (1.25/2") 12x48



Bullnose (2") 12x48, 12x72





Rock-Faced (2") 14x48, 14x72 Straight-Cut (2") 14x48



Rock-Faced (6") 16x36, 16x48, 16x60, 16x72, 16x96 Rock-Faced (7")
14x36, 14x48, 14x60, 14x72, 14x96
16x36, 16x48, 16x60, 16x72, 16x96




Rock-Faced (2") 24x48, 24x72, 36x72, 36x96, 48x72, 48x96





Rock-Faced (6") 6x48 Rock-Faced (7") 6x48

Curbs





STONEarch® Moderno Beige is a sandblasted limestone with a warm beige colour tone that is neutral and calming. This natural stone is designed to complement modern brick and masonry, and works beautifully as an accent coping with the smooth straight-cut finished edge profile.



STONEarch COLLECTION





Square Cut (1.25") 12x24, 18x24, 24x24, 18x36, 24x36, 36x36, 24x48



Straight-Cut (2") 24x24



Straight-Cut (2") 12x48, 12x72, 16x48, 16x72

Straight-Cut

Copings Four sides finished



Bullnose (2") 12x48




Straight-Cut (2") 14x48, 14x72




Straight-Cut (6") 16x48, 16x72







STONEarch® Alicante Black- Emulating a velvety tiger look, this stone makes a statement that is both modern and fierce. The flamed surface offers an antislip texture making it beautiful and safe for commercial applications, along with your home and surroundings.



STONEarch COLLECTION



Square Cut (1.25") 12x24, 18x24, 24x24, 18X36, 24x36, 36x36



Rock-Faced (2") 12x48, 12x72, 16x48



Straight-Cut (2") 12x48, 12x72, 16x48, 16x72

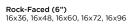


Bulinose (2") 12x48




Rock-Faced (2") 14x48, 14x72 Straight-Cut (2") 14x48, 14x72









STONEarch® Gray is a classic and modern building stone for any commercial or residential landscape project. The neutral gray tone of this granite is eternal and complementary to any commercial landscape or construction project.





STONEarch COLLECTION





Square Cut (1.25")
12x12, 12x24, 18x24, 24x24, 18x36, 24x36
Square Cut (1.25")
Combo: 12x12, 12x18, 12x24, 18x24, 24x24
Combo-L: 12x24, 18x24, 24x24, 24x36

Rock-Faced Copings

Rock-Faced (2") 12x48

Straight-Cut Copings Four sides finished


Straight-Cut (2") 12x48, 12x72




Rock-Faced (2") 14x48 Straight-Cut (2") 14x48, 14x72



Rock-Faced (6") 16x36, 16x48, 16x72





STONEarch® Onyx Black is the darkest and richest black granite on the market used by top landscape architects & designers, suitable for residential and commercial projects.



STONEarch COLLECTION





Square Cut (1", 1.25") 12x12, 12x24, 18x24, 24x24, 18x36, 24x36, 24x48

Square Cut (1", 1.25") Combo: 12x12, 12x18, 12x24, 18x24, 24x24 Combo-L: 12x24, 18x24, 24x24, 24x36

Pier Caps





Rock-Faced Copings

Rock-Faced (2") 12x48, 12x72, 16x48, 16x72



Edge Coping (1.25") 12x48 Straight-Cut (2") 12x48, 12x72, 16x48, 16x72



Rock-Faced (1.25/2") 12x48



Bullnose (2") 12x48



Rock-Faced (2") 14x48, 14x72 Straight-Cut (2") 14x48, 14x72



Rock-Faced (6") 16x48, 16x60, 16x72, 16x96

Straight-Cut (6") 16x48, 16x60, 16x72, 16x96 Rock-Faced (7") 14x48, 14x60, 14x72, 14x96 16x48, 16x60, 16x72, 16x96




Straight-Cut (2") 24x48, 24x72, 36x72, 36x96, 48x72, 48x96






Straight-Cut (6") 6x48 Straight-Cut (7") 6x48





Make your home or business welcoming by using STONEarch® White Star granite to enhance the impact of your walkway, front entrance, or back entrance – they are the gateways to your architectural paradise.





STONEarch COLLECTION



Square Cut (1.25") 12x24, 18x24, 24x24, 24x36



Rock-Faced (2") 12x48



Straight-Cut (2") 12x48



Straight-Cut (2") 14x48





STONEarch® Carbon is a dense volcanic basalt stone with deep black crystallization, most commonly used for commercial applications such as building courtyards and walkways.



STONEarch COLLECTION



Square Cut (1.25") 12x24, 18x24, 24x24, 18x36, 24x36 Rock-Faced Copings


Rock-Faced (2") 12x48 Straight-Cut Copings Four sides finished


> Straight-Cut (2") 12x48, 16x48




Straight-Cut (2") 14x48










STONEarch® Gray Mix is travertine stone with warm & neutral tones of cream, beige, gray & blue colour tones. Honed and tumbled finish of Gray Mix Cobbles gives it the right choice for stone for million dollar homes.





STONEarch COLLECTION



French Combo Pattern (1.25") 8x8, 8x16, 16x16, 16x24

Cobbles


Square Cut (1.25") 16x24

Straight-Cut Copings Four sides finished


Straight-Cut (2") 12×48



Straight-Cut (2") 14x48




70 STONEarch STONE orch 71





STONEarch® Ivory Mix Travertine is the most friendly stone to bare-feet. Ivory Mix has warm & neutral tones of cream, beige & walnut colours.



STONEarch COLLECTION




French Combo Pattern (1.25") 8x8, 8x16, 16x16, 16x24 Cobbles

Square Cut (1.25") 16x24 Straight-Cut Copings Four sides finished

Straight-Cut (2") 12x48



Straight-Cut (2") 14x48

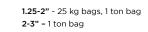




With a rich blend of green, yellow and brown, and a thick velvety texture, this grass may be artificial but it is as real as it can be.









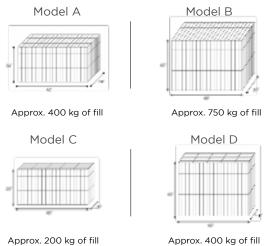


1.25-2" - 25 kg bags, 1 ton bag **2-3"** - 1 ton bag





STONEGRID COLLECTION




STONE GRID is a quick and easy to install galvanized metal mesh designed to withstand harsh climates including rain and snow. It offers endless possibilities by using pebbles, river rock, or other fill materials to transform an

FILL WITH 3-5" LOOSE GRAVEL / RIVER ROCK

outdoor living space. Approx. 200 kg of fill





CUSTOMIZABLE IN ANY SIZE, SHAPE & COLOUR



STONE arch COBBLES

Available separately or as cobblestone paver mats, this product comes in a number of colours to make your landscape breath-

Suitable for concrete or sand set applications,

COBBLES AS PERMEABLE PAVERS

The broader community gains from pervious pavers as they assist in preserving base flows in rivers, ensuring the sustainability of streams and ecosystems.

Overall, the incorporation of cobblestone paver mats into landscaping projects not only enhances the visual appeal of outdoor spaces but also promotes sustainability.




taking.

our cobblestone products can upscale your home or project with its classic and timeless look. While primarily used as cobble mat paving and for courtyards or pathways, they are also ideal for garden borders to breathe new life into the landscape.



STONEarch Sunset Cobbles








CURVED POOL COPINGS



FOUNTAINS, RAILINGS, BENCHES






INNOVATION

With over 20 years of experience in supporting architects and designers, our expert team is well equiped to source the specific materials you need for your project.

Learn more at **www.stonearch.ca** on how we can help your project stand out.



SIZE CHART

FLAGSTONE PAVERS (Saw Cut) ROCK-FACED COPINGS STRAIGHT-CUT COPINGS REBATED COPINGS WALL COPINGS POOL COPINGS JUMBO SLABS STEPS CURBS PIER CAPS PEBBLES STONE GRID

Products	Thickness	Sizes										
PAVERS - Saw Cut	1, 1.25"	12x12, 12x24, 18x24, 24x24, 18X36, 24x36"										
PAVERS - Saw Cut	20, 30mm	300x300, 300x600, 450x600, 600x600, 450x900, 600x900 mm										
DAVEDS Comb.	1, 1.25"	12x12 (12 pc), 12x18 (10 pc), 12x24 (10 pc), 18x24 (11 pc), 24x24" (10 pc)										
PAVERS - Combo	20, 30mm	300x300, 300x450, 300x600, 450x600, 600x600 mm										
	1, 1.25"	12x24 (11 pc), 18x24 (16 pc), 24x24 (8 pc), 24x36" (8 pc)										
PAVERS - Combo (L)	20, 30mm	300x600, 450x600, 600x600, 600x900 mm										
	2, 3"	21x21, 24x24, 28x28"										
PIER CAPS	50, 70mm	535x535, 610x610, 710x710 mm										
	2"	12x48, 12x60, 12x72, 16x48, 16x60, 16x72"										
COPINGS - Rock Cut	50mm	305x1220, 305x1525, 305x1830, 405x1220, 405x1525, 405x1830 mm										
	1.25"	12x48"										
COPINGS - Edge	30mm	305x1220 mm										
	2"	14x48, 14x72"										
WALL COPINGS	50mm	355x1220, 355x1830 mm										
	2"	12x48, 12x72, 16x48, 16x72"										
COPINGS - St. Cut	50mm	305x1220, 305x1830, 405x1220, 405x1830 mm										
	2"	12x48, 12x72"										
POOL COPINGS	50mm	305x1220, 305x1830 mm										
6"		16x36, 16x48, 16x60, 16x72, 16x96"										
STEPS	150mm	405x915, 405x1220, 405x1525, 405x1830, 405x2440 mm										
	7"	14x36, 14x48, 14x60, 14x72, 14x96, 16x36, 16x48, 16x60, 16x72, 16x96"										
STEPS	175mm	355x915, 355x1220, 355x1525, 355x1830, 355x2440, 405x915, 405x1220, 405x1525, 400x1830, 400x2440 mm										
CURRO	6, 7" 6x48											
CURBS	150, 175mm	150x1220 mm										
EDENCH CORRIEG	1.25"	8x8, 8x16, 16x16, 16x24" (French Pattern)										
FRENCH COBBLES	30mm	200x200, 200x400, 400x400, 400x600 mm										
IIIMDO CLAD	2"	24x48, 24x72, 36x72, 36x96, 48x72, 48x96"										
JUMBO SLAB	50mm	610x1220, 610x1830, 915x1830, 915x2440, 1220x1830, 1220x2440 mm										
CODINGS Debeted	1.25/2"	12x48"										
COPINGS - Rebated	30-50mm	305x1220 mm										
DEDDI EC	1.25-2", 2-3"	1.25-2" - 25 kg bags, 1 ton bag										
PEBBLES	30-50, 50-75mm	2-3" – 1 ton bag										
STONE OND STORY	0.23" galv. mesh	40x20xH20, 40x20xH40, 40x10xH20, 40x10xH40"										
STONE GRID GABION	5.8mm galv. mesh	1000x500xH500, 1000x500xH1000, 1000x250xH500m, 1000x250xH1000 mm										

• The above information is indicative only and may vary from colour to colour.

STONEarch COLLECTION --

	COLOURS		1" 1.25" PAVERS (SAW-CUT)		2" 3"		2" COPINGS (ROCK-CUT)	1.25" COPINGS (EDGE)	2" COPINGS (WALL)	2" COPINGS (ST. CUT)	2" POOL COPINGS	6" 7"		6" 7"		1.25" COBBLES 2"		2" JUMBO SLABS		1.25/2" REBATED COPINGS
SANDSTONES	DOVE		•	•	•	•	•	•	•	•		•	•	•	•			•		•
	FLINT		•	•	•	•	•		•			•	•	•	•			•		
	SAGA	•••••	•	•		•	•		•		•	•		•						
	SLATE GRAY	•	•	•	•	•	•	•	•	•		•	•	•	•			•		•
	BROWN		•	•		•	•		•			•						•	•	
NES	BLACK		•	•		•	•	•	•	•	•	•		•				•		•
	INDUS GRAY	•		•	•		•		•	•	•	•						•		
LIMESTONES	SILVER VALLEY		•	•	•	•	•	•	•	•	•	•	•	•	•			•		•
ΨI	SILVER ANTIQUE	•		•	•	•	•	•	•	•	•	•	•	•	•			•		•
	MODERNO BEIGE			•	•				•	•	•	•						•		
GRANITES	ALICANTE BLACK			•			•		•	•	•	•						•		
	GRAY			•			•		•	•		•					•			
	ONYX BLACK	•	•	•	•		•	•	•	•	•	•	•	•	•			•		•
	WHITE STAR			•			•		•	•		•								
	CARBON			•			•		•	•		•								
TRAVERTINES	GRAY MIX			•					•	•						•				
	IVORY MIX			•					•	•						•				

[•] Tolerance: ± 2-5 mm • Custom sizes available on order.

STONEarch INSPIRATION CENTRE

IMAGINE


Let your imagination soar as you envision your perfect outdoor retreat, surrounded by the rich textures and hues of our natural stone displays, each telling a story of enduring beauty.

VISUALIZE

With every step, see your dreams materialize before your eyes in our outdoor showroom, where personalized guidance and breathtaking vistas merge to shape the sustainable oasis you've always envisioned.

INSPIRE

Feel the whispers of nature's elegance as you wander through our outdoor stone haven, igniting a spark of inspiration for your own timeless landscape masterpiece. Reach out to us today to schedule your exclusive invitation.



Book your appointment today!

Call us on 905-857-6600 e-mail us on stone@stonearch.ca or visit us at www.stonearch.ca



SCAN THE QR CODE TO CONTACT US

90 STONE arch
191 STO



Scan the QR code for a digital catalog.









Authorized Dealer





12393 Coleraine Drive, Bolton, Ontario L7E 3B4 Canada t 905.857.6600 | f 905.857.8800 | 1.888.355.6678 www.stonearch.ca | stone@stonearch.ca

Our commitment is to ensure highest quality standards possible. We recommend review of a few samples before purchase. Variation in color, texture, size and weathering is a natural property of stone. We are not liable to any damage to our products due to improper installation, use of chemicals, de-icing salts etc. The information provided in this catalogue is only indicative.